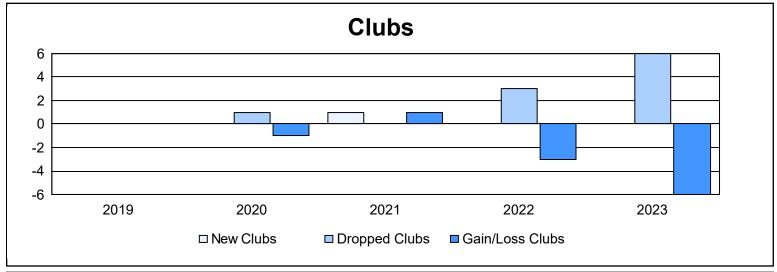
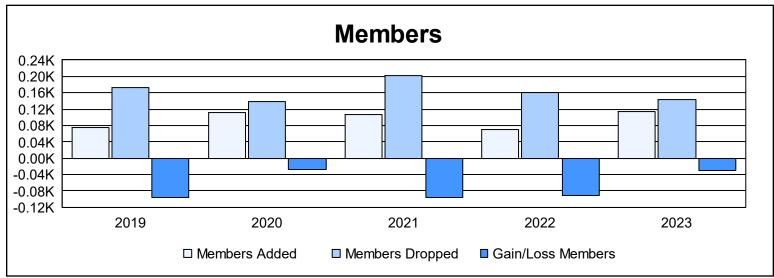
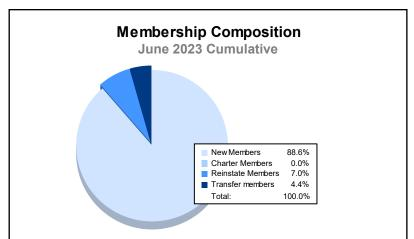
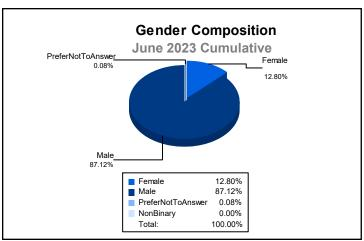
District 110AN As of June 2023 Cumulative

Year	New Clubs	Dropped Clubs	Gain/ Loss Clubs	New Members	Charter Members	Reinstate Members	Transfer Members	Total Member Added	Total Members Dropped	Gain/ Loss Members
2018-2019	0	0	0	61	0	11	4	76	172	-96
2019-2020	0	1	-1	104	0	6	2	112	139	-27
2020-2021	1	0	1	44	46	9	8	107	202	-95
2021-2022	0	3	-3	51	0	11	7	69	160	-91
2022-2023	0	6	-6	101	0	8	5	114	143	-29
Average	0	2	-2	72	9	9	5	96	163	-68









MBR0065 Page 2 of 2 9/8/2023 4:12:34PM